

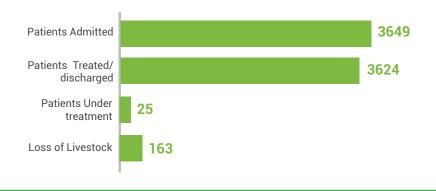
Situation Report for heatwave 2024

Progress on Heatwave Response

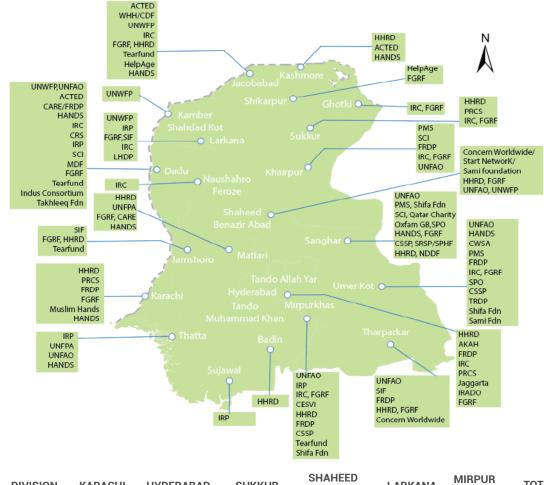
(Period Covered 1500 hrs 21-05-2024 - 1500 hrs 02-06-2024)

- --Pakistan Meteorological Department has informed that the persisting severe heat--wave condition is likely to ease out till 4th June with daytime maximum temperature ranges 45-47oC in Dadu, Kambar Shahdadkot, Larkano, Jacobabad, Shikarpur, Kashmore, Ghotki, Sukkur, Khairpur, Naushahro Feroze, Shaheed Benazirabad districts, 42-44oC in Sanghar, Hyderabad, Matiari, Tando Allahyar, Tando Muhammad Khan, Mirpurkhas, Umerkot, districts and 38-40oC in Thatta, Badin, Sujawal and Tharparkar districts.
- --PDMA and DDMAs are closely monitoring the situation/ Heatwave Response Plan.
- --Provincial Emergency Operation Centre PDMA Sindh is closely coordinating with all DDMAs/District EOCs and all Humanitarian Partners.
- --Establishment of additional heat stabilization camps is ongoing in various districts.
- --40 Humanitarian Partners continued their support in Heatwave Response Plan by establishing 294 heat stabilization camps in various districts.
- --40 Humanitarian Partners conducted awareness sessions on heatwave impacts, distr--ibuted Information, Education & Communication (IECC) material, displayed Banners and awareness raising through print, electronic, social and local mediacontent approved by PDMA.
- --Deputy Commissioners / Chairmen DDMAs with dedicated team are regularly visiting heat stabilization camps in their respective districts.
- --40 Humanitarian Partners providing support in safe transportation/ shifting of referred patients from Camps to Heat Stroke Centers / hospitals.

Patients	Patients	Patients	Loss of
Admitted	Treated/discharged	Under treatment	Livestock
3649	3624	25	163



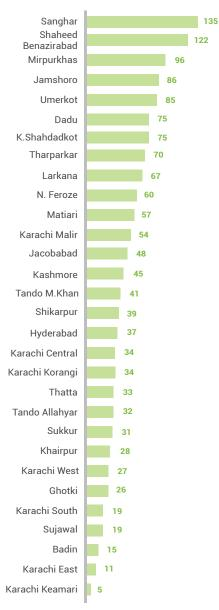
Heat Stabilization Camps establishted by the Government of Sindh and Humanitarain Partners (Presence of Humanitarain Partners in districts with active engagement in Heatwave Response Plan 2024)



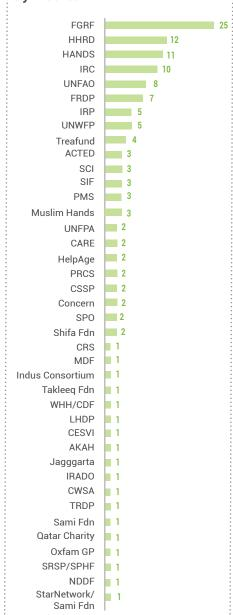
	DIVISION	KARACHI	HYDERABAD	SUKKUR	SHAHEED BENAZIR ABAD	LARKANA	MIRPUR KHAS	TOTAL
	Camps by Govt.	184	395	85	317	274	251	1,506
Hu	Camps by umanitarian Partners	147	60	39	17	10	21	294
	Total	331	455	124	334	284	272	1,800

District Wise Heat Stroke Report

District wise Camps established By Government of Sindh



Humanitarian Partners Presence by District



Heat Stroke Report (Period Covered 1500 hrs 21-05-2024 - 1500 hrs 02-06-2024)

3649

3624

25

0

163

Number of Patients Admitted Number of Patients Treated/discharged Number of Patients Under treatment

Casualty

Loss of Livestock

			Number of Patients Number of Patients								Num	Number of Patients Under										
Sr# Division	Division	District		Admitted				Treated/discharged				ment		Casualty (if any)				Loss of Livestock				
			Male	Female	Children	Total	Male	Female	Children	Total	Mate	Female	Children	Total	Male	Female	Children	Total	Goat/ Sheep	Buffalo/ Cow	Camel	Anima
1		Korangi	0	1	0	1	0	1	0	1	0	0	0	0	0	0	0	0	0	0	0	0
2	Karachi	Malir	29	47	14	90	29	47	14	90	0	0	0	0	0	0	0	0	0	0	0	0
3	Raidoni	South	66	13	0	79	66	13	0	79	0	0	0	0	0	0	0	0	0	0	0	0
4		West	17	0	1	18	17	0	1	18	0	0	0	0	0	0	0	0	0	0	o	0
5		Badin	18	14	13	45	14	11	11	36	4	3	2	9	0	0	0	0	0	0	0	0
6		Hyderabad	35	12	0	47	35	12	0	47	0	0	0	0	0	0	0	0	8	3	0	0
7	Understand	Jamshoro	124	79	11	214	113	75	10	198	11	4	1	16	0	0	0	0	1	4	0	0
8	Hyderabad	Matiari	3	0	0	3	3	0	0	3	0	0	0	0	0	0	0	0	0	0	0	0
9		Sujawal	76	39	11	126	76	39	11	126	0	0	0	0	0	0	0	0	0	0	0	0
10		Tando Allahyar	24	7	4	35	24	7	4	35	0	0	0	0	0	0	0	0	15	4	0	5
11		Ghotki	3	0	0	3	3	0	0	3	0	0	0	0	0	0	0	0	0	0	0	0
12	Sukkur	Khairpur	216	135	47	398	216	135	47	398	0	0	0	0	0	0	0	0	0	0	0	0
13		Sukkur	0	0	0	0	0	0	0	0	0	0	0	0	0	0	0	0	1	2	0	0
14		Sanghar	18	4	15	37	18	4	15	37	0	0	0	0	0	0	0	0	1	2	0	0
15	Shaheed Benazirabad	Shaheed Benazirabad	385	193	45	623	385	193	45	623	0	0	0	0	0	0	0	0	0	0	0	0
16	benazirabau	Naushahro Feroze	37	14	0	51	37	14	0	51	0	0	0	0	0	0	0	0	0	0	0	0
17		Jacobabad	127	101	65	293	127	101	65	293	0	0	0	0	0	0	0	0	0	0	0	0
18		Kamber Shahdadkot	151	169	27	347	151	169	27	347	0	0	0	0	0	0	0	0	0	23	10	24
19	Larkana	Kashmore	43	44	28	115	43	44	28	115	0	0	0	0	0	0	0	0	0	26	0	18
20		Larkana	91	89	34	214	91	89	34	214	0	0	0	0	0	0	0	0	0	0	0	0
21		Shikarpur	79	77	23	179	79	77	23	179	0	0	0	0	0	0	0	0	0	0	0	0
22		Tharparkar	65	50	8	123	65	50	8	123	0	0	0	0	0	0	0	0	12	3	0	1
23	Mirpurkhas	Umerkot	462	100	46	608	462	100	46	608	0	0	0	0	0	0	0	0	0	0	0	0
		Total	2069	1188	392	3649	2054	1181	389	3624	15	7	3	25	0	0	0	0	38	67	10	41